


TruCedar® Single 8" and 6" Board & Batten in White | Soffit, fascia, drip edge, rainware and trim in Black





















TruCedar 6" Board & Batten in Napa Vine | Soffit and trim in Black

















TruCedar 6" Board & Batten in White and Vesta 5" Plank in Gilded Grain | Fascia and Trim in Black



TruCedar Single 8" and Double 4" in Cottage Red | Fascia, soffit, and rainware in White















TruCedar Single 8" in Bennington Beige | TruCedar 6" Board & Batten in Ironstone | Drip edge, soffit and trim in Ironstone




































TruCedar Single 8", 10" Board & Batten and Shake Sidewall in Weathered Wood | Fascia, soffit and trim in White












TruCedar Single 8" and 10" Board & Batten in Napa Vine $\,\,$ | Fascia, soffit and trim in Norwood















 $\textit{TruCedar 6" Board \& Batten, Single 6" and Shake Sidewall in Weathered Wood \mid Fascia, soffit and trim in White } \\$







TruCedar Single 6" in Gray Dusk and English Saddle | Fascia, soffit and trim in Black












TruCedar in 6" Board & Batten | Vesta Plank in White & Fiddlehead | Fascia, soffit and trim in Black











TruCedar Double 4" and Single 6" in Pewter | TruCedar Single 8" in Foothill Blue | Fascia, soffit and trim in White













TruCedar Single 6" in English Saddle | Fascia, soffit and trim in Black

















TruCedar 6" Board & Batten in Norwood and Shake Sidewall in Cedar





PRODUCT DETAILS

PROFILE

- Double 4"
- Single 6"
- Single 6" Dutch Lap
- Single 8"
- 6" Board & Batten
- 10" Board & Batten
- Shake Sidewall

MATERIALS

Steel

THICKNESS

• 0.016"

APPLICATION

- Horizontal (Lap & Shake)
- Vertical (Board & Batten)

SOLID AND WOODGRAIN COLORS

TruCedar's embossed color palette was designed to bring style to the exterior of a home. Its HD2 woodgrains use 2 paint colors for high and low key tones for natural wood variations. Shake Sidewall uses a HD3 tri-color paint technique to create its unique woodgrain and shadows.

COATING

Lap and Board & Batten

- Kynar® (50% PVDF)
- CarbonTech60™

Shake Sidewall

- Kynar 500® (70% PVDF)
- CarbonTech90™

TECHNICAL DATA

TruCedar® steel siding utilizes one of the strongest, most versatile, and recyclable materials on our planet, reducing your carbon footprint and safeguarding against costly repairs.

BUILDING CODE RATINGS

R703.3 Wall Covering Nominal Thickness and attachments.

Source: IRC 2018

With low energy use and zero off-gassing or maintenance concerns, TruCedar is an environmentally friendly siding solution.

MATERIAL/PAINT & COATINGS DATA

- 100% Recyclable
- VOC-free coatings
- Lead free finishes

With rigorous testing, you can feel safe and at ease, knowing the home is protected.

FLAME SPREAD AND SMOKE DEVELOPED RATINGS

• ASTM E84-18b Class A Rating

STRUCTURAL PERFORMANCE RATING

ASTM E1592-05

IMPACT RESISTANCE RATING

UL2218 Class 4 Rating

The look of wood, the performance of steel. TruCedar siding steel core provides unmatched impact resistance and doesn't crack, melt or wick water like other siding materials.

Quality Edge reserves the right to alter specifications without general notice or obligation to make similar changes in products previously manufactured.

INSTALLATION

Lap, Board & Batten and Shake siding must be installed on a minimum $\frac{1}{2}$ " O.S.B. or plywood solid flat wall over house wrap. Fasten all panels loose (floating) to the wall using $\frac{1}{2}$ " nails or screws, inserting fasteners into the holes along the top of the panel 16" on center. Ensure each panel is level and fully engaged to the one below via the pre-rolled feature at the bottom of the panel before fastening it.

WARRANTY

Our Lifetime Limited Warranty includes protection against peeling, flaking, chipping, cracking, color fade, chalking, rust, hail, and abrasion. TruCedar's steel core is unlike any other and designed to defend against whatever nature throws at it. An anti-corrosive zinc barrier provides unyielding protection to last generations.

AVAILABILITY & COST

Our products are available locally through Quality Edge distributors. Our distributors can provide current pricing. Contact us to put you in touch with a local Quality Edge representative in your area who can provide you distributor information.

MAINTENANCE

Remove any and all debris that may accumulate on the wall during its lifespan to keep it moisture free. Tighten any loose fasteners or trim pieces as access allows.

Do not attempt to repair or replace any parts of the system without consulting a certified applicator. Repainting the wall should not be necessary through the duration of the warranty.

TECHNICAL SUPPORT

Complete technical information and literature is available at: www.QualityEdge.com/Resources.



TruCedar Single 8" in English Saddle





QUALITY EDGE.

888.784.0878

QualityEdge.com 550 3 Mile Rd. NW Suite E Walker, MI 49544